City of Huntington Beach Quarterly Treasurer's Report

$\bullet \bullet \bullet$

Quarter Ending: March 31, 2019 Prepared by: Alisa Backstrom, CCMT, CPFIM, City Treasurer

Economic and Market Overview - At 3/31/19

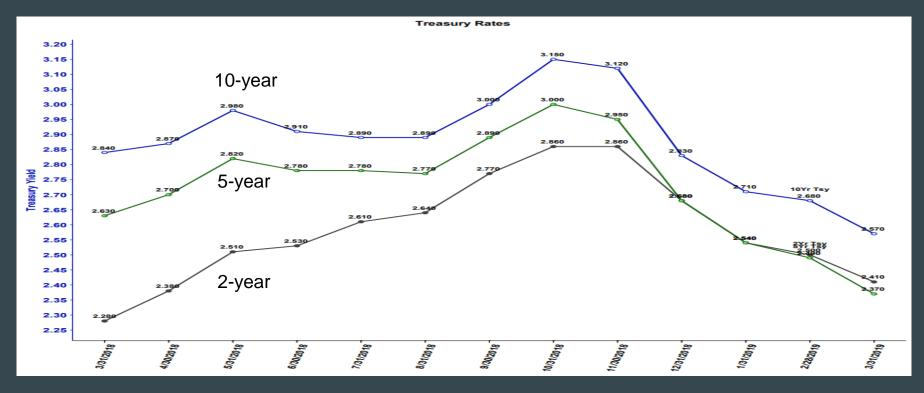
- * 12-month Inflation Rate (PCE): 1.8%
- Unemployment stable at 3.8%

Federal Reserve maintained interest rates: Fed Funds 2.25%-2.50%

Equity Market Volatility

	<u>12/31/18</u>	<u>3/31/19</u>	<u>% Chg</u>
DJIA:	23,327	25,929	111.2%
S&P:	2,506	2,834	1 13.1%

Interest Rates – 2-year/5-year/10-year Treasury



Treasurer's Mission:

Preservation and Return <u>OF</u> Investments

Governed by:

- CA State Regulations
- City's Investment Policy -√ Certified by CMTA

Goal: Legal/Suitable Investments

- Safety
- Liquidity
- Market rate of return through budgetary and economic cycles

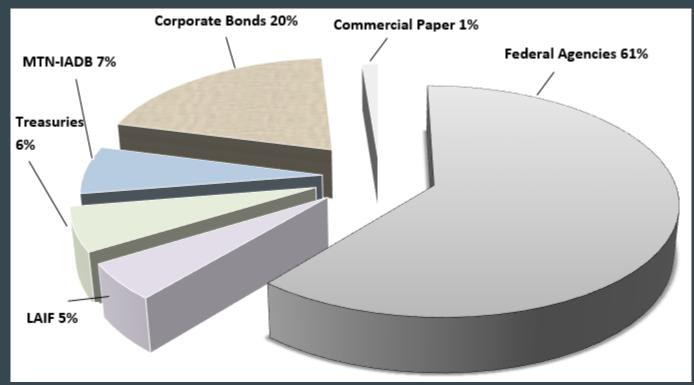
Portfolio Summary As of 3/31/19

Investment Type / Market Value:

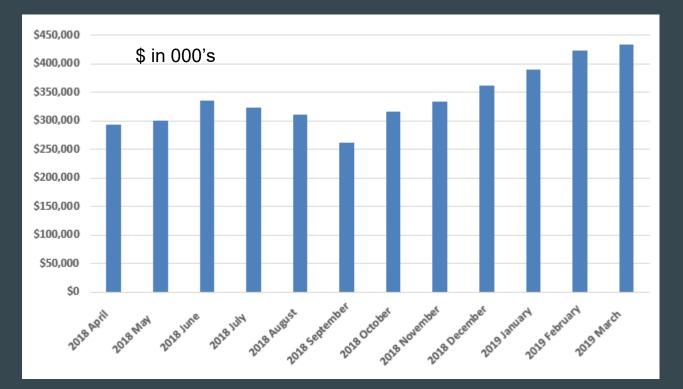
- Federal Agencies \$145.3MM
- Corporate Bonds \$47.3MM
- Treasury Securities \$14.9MM
- Commercial Paper \$3.0MM
- LAIF \$12.3MM
- IADB \$16.1MM

TOTAL PORTFOLIO: \$238.9MM

Investments by Type As of March 31, 2019



Monthly Portfolio Earnings – April 2018 to March 2019



Portfolio Earnings - As of March 31, 2019

Current Year - Month	□ March, 2019: \$433,089 52% □ vs. last year: \$284,508	
Current Year - Fiscal YTD	□ Through 3/31/19: \$3,159,838 38% □ vs. last year: \$2,294,176	
Effective Rate of Return	 March, 2019: 2.13% Benchmark*: 2.52% *12mo. moving avg. interpolated 1.5YR CMT 	
Notes	 Flattening of yield curve As securities mature, reinvest at higher rates 	

Compliance

Selected Investment Policy Requirements:

Investment Type	Max. Maturity	Max. % of Portfolio	<u>Ratings</u>
Federal Agencies	5 yrs	none	AAA/Āa
IADB	5 yrs	10%	AAA/Aaa
Corporate Bonds	5 yrs	30%	A or above
Commercial Paper	270 days	25%	A-1/P-1
LAIF	n/a	\$65MM per	n/a
		account	

The portfolio is in compliance with all relevant State regulations and the City's Investment Policy