City of Huntington Beach Quarterly Treasurer's Report

Quarter Ending: December 31, 2018

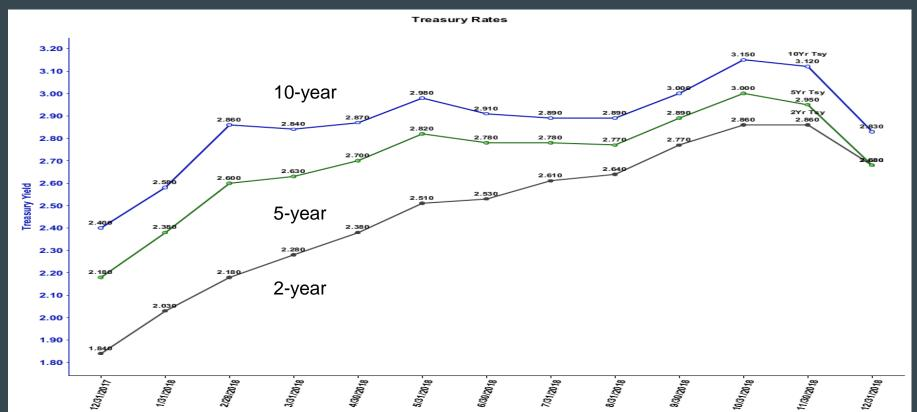
Prepared by: Alisa Backstrom, CCMT, CPFIM, City Treasurer

Economic and Market Overview - At 12/31/18

- ❖ 12-month Inflation Rate: 2.2%
- **❖**Unemployment stable at 3.9%
- ❖ Federal Reserve raised interest rates: Fed Funds 2.25% -2.50%
- Equity Market Volatility

| | <u>9/30/18</u> | <u>12/31/18</u> | <u>% Chg</u> |
|-------|----------------|-----------------|----------------|
| DJIA: | 26,458 | 23,327 | 1 11.8% |
| S&P: | 2,913 | 2,506 | 13.9% |

Interest Rates — 2-year/5-year/10-year Treasury



Treasurer's Mission:

Preservation and Return

OF

Investments

Governed by:

- CA State Regulations
- City's Investment Policy √ Certified by CMTA

Goal: Legal/Suitable Investments

- Safety
- Liquidity
- Market rate of return through budgetary and economic cycles

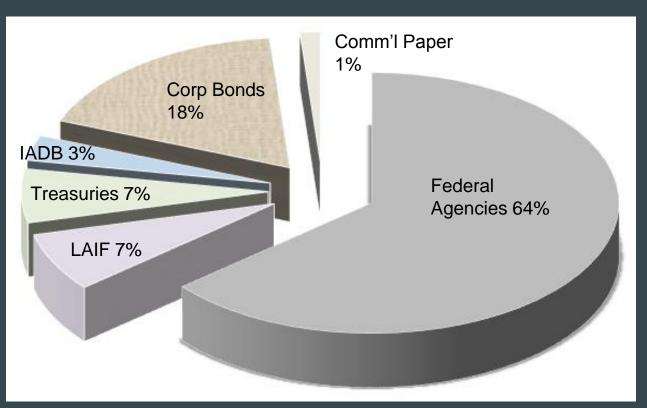
Portfolio Summary As of 12/31/18

Investment Type / Market Value:

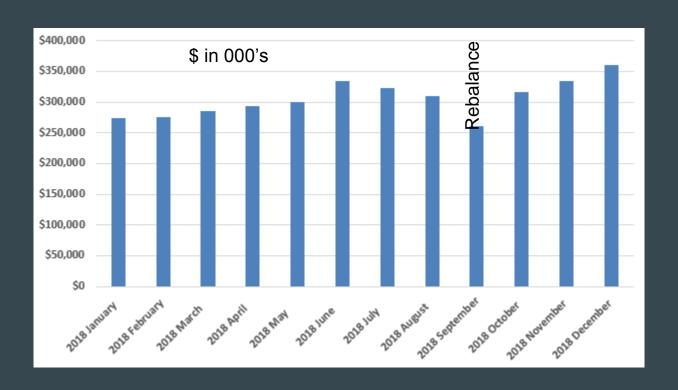
- Federal Agencies \$140.8MM
- Corporate Bonds \$39.4MM
- Treasury Securities \$14.8MM
- Commercial Paper \$3.0MM
- LAIF \$16.2MM
- IADB \$6.9MM

TOTAL PORTFOLIO: \$221.1MM

Investments by Type As of December 31, 2018



Monthly Portfolio Earnings — Jan 2018 to Dec 2018



Portfolio Earnings - As of December 31, 2018

| Current Year - Month | ☐ December, 2018: \$360,417 54% ☐ vs. last year: \$233,822 | | |
|---------------------------|---|--|--|
| Current Year - Fiscal YTD | ☐ Through 12/31/18: \$1,904,902 31% ☐ vs. last year: \$1,454,698 | | |
| Purchase Yield | ☐ December, 2018: 2.05% ☐ Benchmark*: 2.42% *12mo. moving avg. interpolated 1.5YR CMT | | |
| Notes | Rapidly rising interest rates As securities mature, reinvest at higher rates | | |

Compliance

Selected Investment Policy Requirements:

| Investment Type | Max. Maturity | Max. % of Portfolio | <u>Ratings</u> |
|------------------|---------------|---------------------|----------------|
| Federal Agencies | 5 yrs | none | AAA/Aa |
| IADB | 5 yrs | 10% | AAA/Aaa |
| Corporate Bonds | 5 yrs | 30% | A or above |
| Commercial Paper | 270 days | 25% | A-1/P-1 |
| LAIF | n/a | \$65MM per | n/a |
| | | account | |

The portfolio is in compliance with all relevant State regulations and the City's Investment Policy