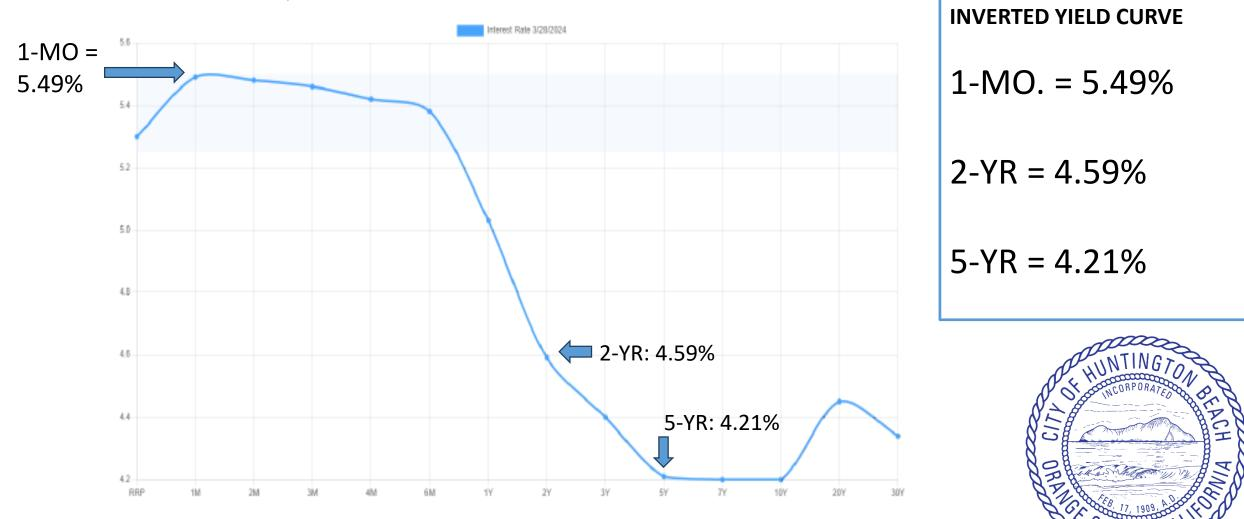


Quarterly Investment Report

Alisa Backstrom, MBA, CCMT, CPFIM Elected City Treasurer Quarter Ended: March 31, 2024

INTEREST RATES – US TREASURY YIELD CURVE MARCH 28, 2024

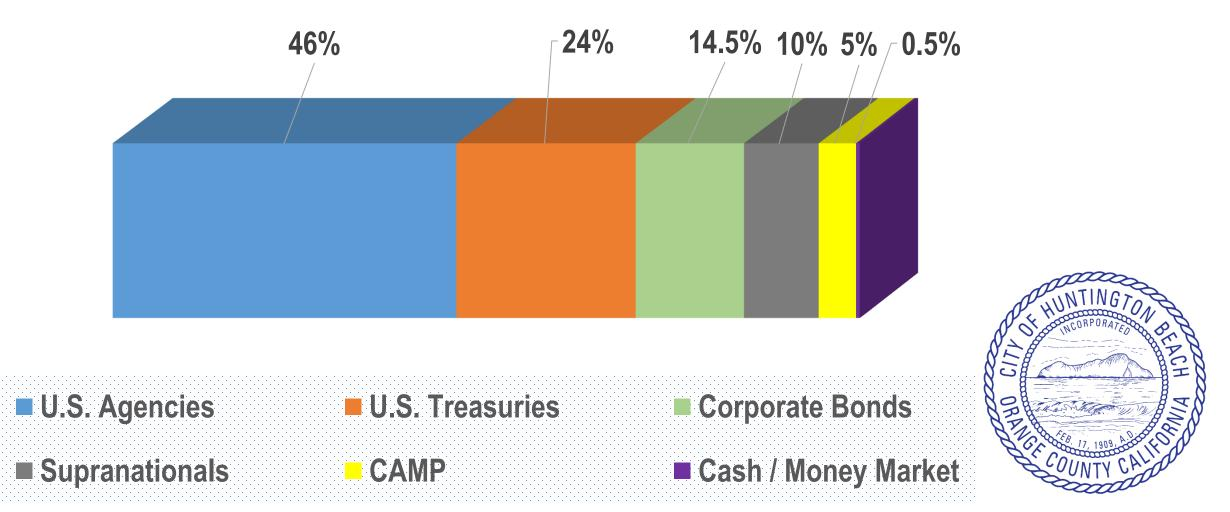


INVESTMENT PORTFOLIO – SUMMARY QUARTER END 3/31/24

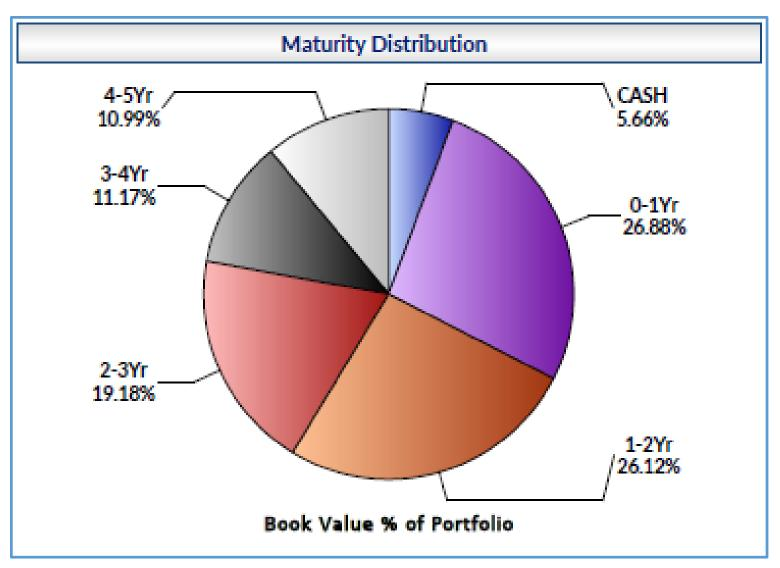
(\$ in millions)		
Investment Type	Book Value	Market Value
U.S. Agencies	\$174.7	\$ 168.9
U.S. Treasuries	\$ 92.6	\$ 90.1
Corporate Bonds	\$ 55.7	\$ 55.0
CAMP Investment Pool	\$ 18.2	\$ 18.2
Supranational Bonds	\$ 39.5	\$ 38.5
Cash / Money Market	\$ 0.6	\$ 0.6
TOTAL	\$381.5	\$ 371.3



INVESTMENT PORTFOLIO – INVESTMENTS BY TYPE QUARTER END 3/31/24



INVESTMENT PORTFOLIO – BY MATURITY QUARTER END 3/31/24





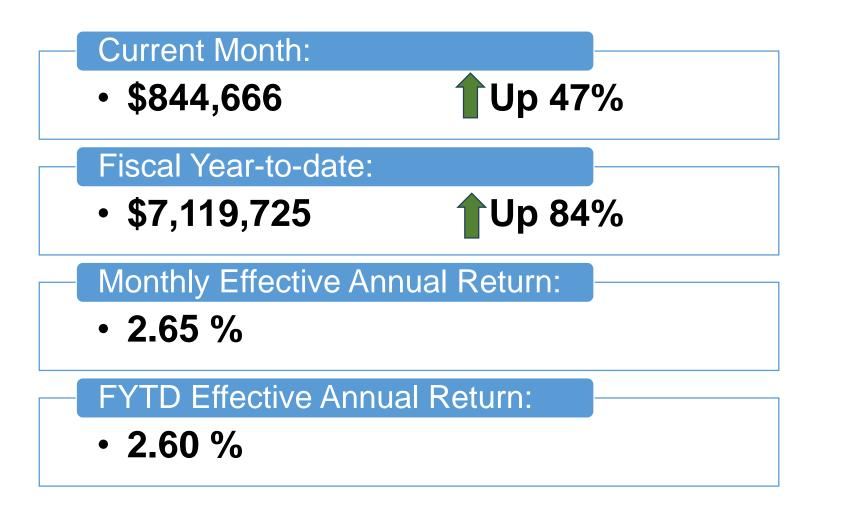
INVESTMENT PORTFOLIO – SELECTED ACTIVITY QUARTER END 3/31/24

U.S. Agencies	\$8MM Maturities
U.S. Treasuries	\$20MM Purchases
Corporate Bonds	\$5MM Purchases
Supranationals	\$5MM Purchases

Total Purchases: \$30 million Total Maturities: \$8 million



INVESTMENT PORTFOLIO – EARNINGS QUARTER END 3/31/24





INVESTMENT PORTFOLIO – SELECTED COMPLIANCE QUARTER END 3/31/24

INVESTMENT TYPE	MAXIMUM MATURITY	MAXIMUM SPECIFIED % OF PORTFOLIO/ MAXIMUM PER ISSUER	MINIMUM QUALITY REQUIREMENTS	IN Compliance?
U.S. Treasuries	5 years	None	None	YES
U.S. Agencies	5 years	None	None	YES
Supranationals	5 years	30%	"AA" Rating Category	YES
Corporate Bonds	5 years	30%/10%	"A" Rating Category	YES
Money Market Mutual Funds	60 days	15%/10%	"AAA" Rating Category	YES
CA Asset Management Program (CAMP)	N/A	Up to \$75,000,000	None	YES
Maximum Maturities No more than 50% of portfolio maturing over 4 years.				YES



ADDITIONAL INFORMATION

City of Huntington Beach Website:

- City Treasurer
- Investments

https://www.huntingtonbeachca.gov/government/ city_treasurer/investments.php